Hot Tub and Swim Spa Collection 2025





The most extraordinary pause in the world.

Innovation born out of love

When Ken Jacuzzi, age 2, was diagnosed with rheumatoid arthritis, his father invented the world's first at-home pump to provide pain-relieving hydromassage.

From that moment forward, Jacuzzi[®] has introduced the power of hot, bubbly water into millions of homes around the world.



Built with the same care today

Through decades of research and development, Jacuzzi[®] has created breakthrough products that engage the senses, nurture the body, and restore the mind like no other. Now comes the latest wave of innovations— Jacuzzi[®] SmartTub[®], Red Light and Infrared technology.

Jacuzzi[®] Brand products are designed to restore balance and heighten the joys and benefits of hydromassage. Our products are enjoyed in more than 100 Countries worldwide, and are manufactured by thousands of employees in five countries.

Behind this extraordinary pause is the Jacuzzi[®] hydromassage, a distinctive and unrivaled experience. Heat, buoyancy and optimal massage all come together for your relaxation, joy and well-being.

Heat

Dilates blood vessels to increase blood flow, delivering more oxygen to the muscles.

Buoyancy

Creates weightlessness and 360 degrees of support, relieving pressure on joints, muscles, and nerves.

Optimal Massage

Boosts circulation and releases endorphins, providing relaxation from head to toe.

Designed to fit you

By studying human dimensions, we design Hot Tubs based on the average proportions of 90% of the population, ensuring your Hot Tub conforms to you. Our seats are sculpted with an ergonomic focus to cradle the contours of the body. Specialized Jacuzzi[®] PowerPro[®] Jets – recessed for your complete comfort – are thoughtfully positioned to effectively target key muscles.

Heavy duty, light touch

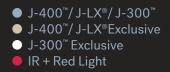
Aqualibrium[®] is the perfect balance of air and water. Jacuzzi[®] jets are developed with an emphasis on a 360degree air induction to provide a unique high-volume, low-pressure massage. It has the power to bring deeper, more intense massage in a gentle way.

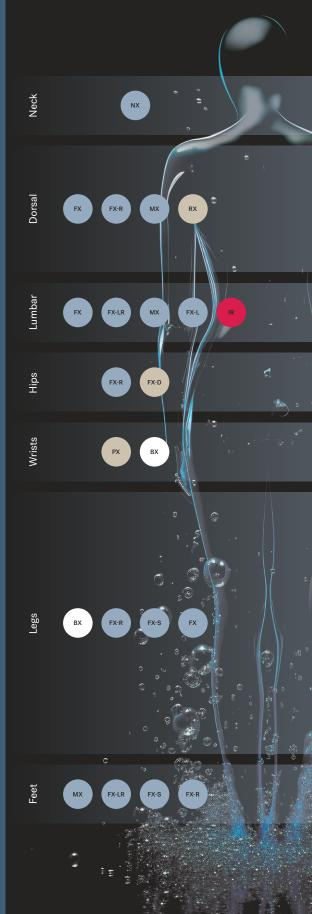
You do you

We realize everyone likes their massage a little different. A Jacuzzi[®] Hot Tub lets you pinpoint the intensity of every touchpoint. The strategically placed jets target specific muscle groups, while a customizable flow and feel at each jet puts complete control at your fingertips. Individual seat air control lets you dial the air and water power up or down, delivering the right massage pressure for your needs. Different muscle groups demand different types of massage action.

Versatile Jacuzzi[®] PowerPro[®] Jets deliver a range of massages, from robust and stimulating to gentle and rejuvenating, for targeted relief anywhere you need it.

3





NX

Highly focused stream of water targeting the neck.

Massages tension and strain in the sensitive neck area. Personalize the massage direction by moving the nozzle.

FX

Exclusive spiral design focuses on smaller muscle groups.

Stimulates pressure points in the shoulders, back and feet.

Spiral flow drives energetic impact.

MX

The original performance therapy jet that started it all. Completely adjustable nozzle with a 60-degree range of focus.

Produces bold high volume massage action.

RX

A powerful steady pulse against large portions of the back. Focuses on middle and upper back muscle tension relief. Full coverage massage.

ΡX

Provides relief to pressure points on the hands. Gently pulses on palms and wrists. Can soothe discomfort in the hands and wrists.

ΒX

Highest air to water ratio in our collection. Patented design developed to reinvigorate leg muscles.





Please, be seated

Decades of expertise drive the Jacuzzi[®] Hot Tub design process to deliver personalized comfort. The collection of seats in every Jacuzzi[®] Hot Tub facilitates full-body hydromassage while balancing the flow to each seat for the best experience. Seats are complemented by jets on the calves and in the foot dome to lift the weight of the day. Smooth surfaces and soft sculpting make it easy to move freely to enjoy all of the seats. Every Jacuzzi[®] Hot Tub is expertly engineered to nurture your well-being to the core.



FX Therapy Seat

Full Coverage Neck, Shoulder and Back Relief A collection of 10 to 12 FX Jets deliver a stimulating, spiral-action deep tissue massage to relieve aches from the neck and shoulders through the entire back. Pressure is adjustable for a personalized massage. The J-300[™] models feature the Hydrosoothe[™] neck-massaging headrest.



MX Therapy Seat

The Original in Low-Back Relief

Ease into this deeply contoured seat to release tension in the lower back with a high-volume, low-pressure massage. Maximized air output delivers a soothing deep tissue massage. Paired with neck jets for a fully relaxing experience.







Foot Dome

Overall Tension Relief

A targeted reflexology massage increases energy, boosts circulation and stimulates nerve function throughout the body. This tension-relieving action induces a deep state of relaxation while keeping you in the perfect position.



RX Therapy Seat

Comforting Back and Shoulder Relief A ring of spinning RX Jets targets key back and shoulder muscles, drawing on the highest performance hydromassage from the Jacuzzi[®] Brand to soothe stiff muscles and release tension. Neck jets complement the massage for extra relief.




ProAir™ Lounge

Full-Body Relief

Designed to distribute body weight evenly for a comprehensive massage. The ProAir[™] Lounge eases tension in the shoulders and back by combining FX and FX-R rotational jets along the center of the back. Exclusive BX Jets target the calves with an invigorating, bubbly massage and FX Jets penetrate the muscles of the feet with therapeutic relief.







Infrared technology: a new frontier in wellness

Jacuzzi[®] is the first and only brand to offer Infrared and Red Light technology across a range of wellness products, from Hot Tubs to Swim Spas. Premiering in the J-400[™], J-LX[®] and optional on the models of the J-300[™] Collection, the FX-IR Seat combines Infrared and Red Light technology with hydromassage for unmatched rejuvenation.

The therapeutic benefits of hydrotherapy

The regeneration power of Infrared and Red Light

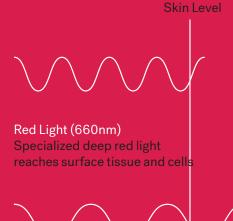
The regenerative qualities of Infrared and Red Light

All working together deep beneath the skin's surface

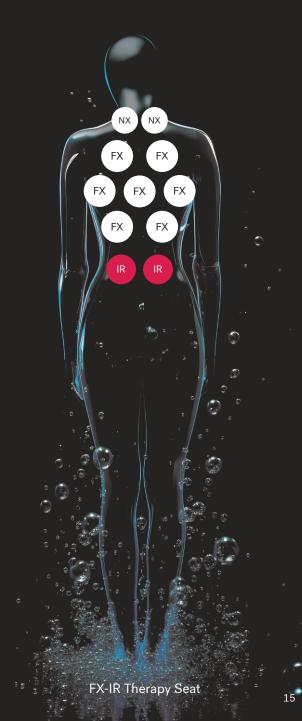
Rejuvenation Meets Relaxation The rejuvenating powers of Infrared and Red Light technology work together deep beneath the skin's surface to relieve pain, improve range of motion, and reach a state of mindfulness.

Effortless Only Jacuzzi® offers the joys and benefits of hydrotherapy, Infrared and Red Light technology, effortlessly ready when you are.

Peace of Mind You can be confident using IR and Red Light technology to enhance your relaxation.




Near Infrared (850nm) Light delivered at wavelengths that promote cell regeneration and repair



Serenity in the Details





Stages 1 & 2

The surface skimmer and the ProCatch[™] bag work together to clean the surface of the water by trapping large debris, and are easy to clean for easy routine care of your Spa.

Stages 3

The ProClear[®] filter further cleans the water from large surface debris, such as leaves and insects, even when the hydromassage jets are not in use.

Stages 4

The special ProClarity[®] dual-stage filter captures even the smallest particles, helping to ensure clean, bubbly water.

Stages 5

The Jacuzzi[®] ProStream[™] circulation pump, moving a large volume of water, ensures constant recirculation, optimal filtration and clean water inside the Spa, thus minimizing the maintenance required.

5-Stage filtration process*

Cleaner** water means fewer water changes and less effort for you.

Clean** water, less effort

Harness the power of active oxygen for a hands-free approach to water care. CLEARRAY Active Oxygen® System works harder to clean the water longer. A UV-C bulb is directed toward the water, which then creates active oxygen molecules that break down and neutralize contaminants. They clean more, so you clean less.

All Jacuzzi[®] collection models use special water treatments and multi-stage filtration to ensure your Hot Tub and Swim Spa water is disinfected**.

* Stages of filtration vary by collection.

** Clean is defined as the removal of microscopic (down to 3-micron level, varies by model) debris from the water.

The serenity is in the details

We design Hot Tubs that perform for years with minimal care. Durable, reliable and designed with you in mind, from the materials chosen to the performance you expect.



(A

ProLast[™] Cover

Lock heat in with our durable UV-stable, woven polyester outer fabric and EPS foam core. Our ProLast[™] cover protects your Hot Tub for years to come. It creates a vacuum seal around the sculpted shell to retain heat and maintain water temperature longer for lower operating costs.



Cascading Waterfall

An elevated, independent water feature that amplifies ambiance with soothing sound.



(c

ProFusion[™] Shell

Highest quality acrylic, a bonded vapor barrier and a resin composite are layered together for ultimate durability, creating an inseparable bond that stands up to heat and cold

D

High-Performance Energy-Saving Insulation

Our insulation completely surrounds the shell and fills the cabinet. This lowers operating costs, ensures quieter operation and is reliable in the coldest climates.

E

Tool-Free Cabinetry

Fade-resistant, maintenance-free cabinetry withstands heat and cold and stays beautiful longer.

F

SmartTub® Wireless Sensor Kit

Includes a Cover Sensor to ensure your cover is always on; a Fill Sensor to save time filling or draining and let you know when water level is low; and a Water Sensor to detect when water is near sensitive components.

<u>ProPolyme</u>r™ Base

A rugged protective barrier insulates the Hot Tub from the foundation. The durable ABSformed foundation protects components from moisture and the elements while adding structural strength.

Peace of mind from anywhere

Our patented, industry-first SmartTub® system provides remote monitoring and control through phones, smart devices, and Siri® and Alexa® wearables anywhere in the world.* All with software updates and a cellular connection that's simpler and more reliable than Wi-Fi. Enjoyment made easy.

Energy Savings

Smart technology lets you optimize energy savings with industry-first Smart Heat Mode, which monitors, schedules, and adjusts energy usage. Automation reduces standby power by 25%.

Convenience

Track energy usage reports, pair with smart devices, and enjoy new features updated automatically.

Full Control

Adjust temperature, jets, and lights, and lock down your Hot Tub to prevent usage, whether home or away.

Peace of Mind

Smart sensors send automatic alerts to you and your dealer if your Hot Tub needs attention, such as for power outages, freezing, or overheating.

Hot Tub cover sensor

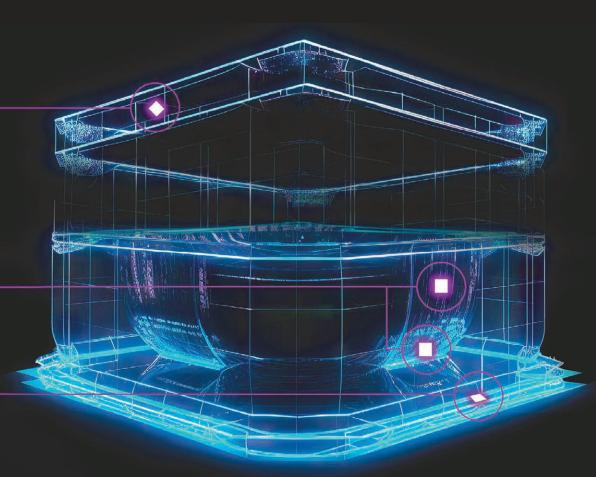
Forgot to close your cover? We have you covered. Keep your water hot, clean and free of debris.

Drain and fill sensor

Save time by knowing when your Hot Tub has finished filling, when it has finished draining or the water level is too low.

Water sensor

Protect your investment by being aware when there's water near your internal Hot Tub components.



"I keep the temp low (36°) when I'm out of town and just click the app on the way from the airport and... voila! It's 38° when I get home."







J-400[™] Collection

Elegant design and our most complete hydromassage experience combine to innovative IR and Red Light technology create a retreat like no other. Graceful curves give rise to a high-back design and elevated waterfall that lends a dramatic presence to any space.

ТМ



- J-400[™]/ J-LX[®]/ J-300[™]/ Design / Professional
 J-400[™]/ J-LX[®]/ Design / Professional Exclusive
 IR + Red Light



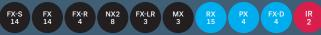


8-9 Lounge 231 x 279 x 95/110 H cm 240VAC 60Hz 50A/60A

495 kg

3.030 kg

1.893 L











6-7

231 x 231 x 95/110 H cm

230VAC 50Hz 20A/30A/40A

6 Lounge

J-475[™]

231 x 231 x 95/110 H cm 230VAC 50Hz

20A/30A/40A

416 kg

1.971 kg

1.647 L

419 kg

1.918 kg

1.666 L



NX2 6 FX-LR 1 МХ 3 FX-L FX 8 FX-R RX 6 FX-S

29







J-445™

 $214 \times 214 \times$ 95/110 H cm

230VAC 50Hz 20A (2 breakers required)

5-6 Lounge

J-435[™]

 $214 \times 214 \times$ 95/110 H cm 230VAC 50Hz 20A (2 breakers required)

388 kg

2.052 kg

1.438 L

373 kg

FX-S 10

2.037 kg

FX-LR

мх 3

RX 8

NX2

1.363 L



RX Jets

Feel a powerful, steady rotation that provides full coverage massage to relieve muscle tension primarily in your middle and upper back.

High Back and Waterfall

The elevated backlit waterfall cascades water down your neck and back while adding a breathtaking and soothing ambiance.





Acrylic Options





Platinum

Silver Pearl



Midnight

ProFinish[®] Cabinetry





Smoked Ebony



Brushed Gray

Jacuzzi[®] PowerPro[®] Jets Specialty Jacuzzi® PowerPro® FX-D, RX and PX Jets Infrared and Red Light technology Adjustable Headrests Illuminated Waterfall 5-Stage Filtration System CLEARRAY Active Oxygen[®] System CLEARRAY® On-demand button ProStream[™] Filtration Pump Floating Propolymer Foundation Energy Efficient with Multi-Layer Insulation ProFinish[®] Cabinetry **Tool-Free Cabinetry** ProLast[™] Cover in Black Quick drain System Underwater LED multicolor light External corner lighting (White LED) Illuminated Cup Holders Status Indicator Light ProTouch[™] Control SmartTub® System

Optional BLUEWAVE™ Stereo SmartTub® Wireless Sensor Kit

J-LX[®] Collection


Clean, simple lines frame the welcoming water of our newest product family. With our IR and Red Light technology we taking hydrotherapy to the next level, we're leading the industry once again by creating the ultimate wellness experience.

TI

R









 $J-LX^{\circ}$

6-7

226 x 226 x 86 H cm

230VAC 50Hz 1x32A

5-6 Lounge

J-LXL[®]

226 x 226 x 86 H cm

230VAC 50Hz 1x32A

388 kg

2.052 kg

1.666 L

415 kg

FX 15

FX-R

2.098 kg

FX-LR

1.249 L

RX 6

MX

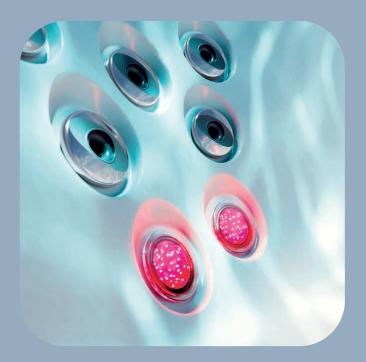
FX 18 МХ 2 NX 8 FX-LR 5

IR + Red Light Technology

The FX-IR Seat offers our most advanced hydrotherapy, combining full-back and neck hydromassage with near Infrared and deep Red Light technology on the lumbar region of the lower back.

Full-featured Modern Design

The geometric form enhances your outdoor space with crisp lines and dramatic exterior lighting. Once inside, the gentle waterfall takes over your senses to round out a soothing transformational experience.





Acrylic Options





Porcelain

Platinum

ProFinish[®] Cabinetry





Modern Hardwood

Smoked Ebony



Brushed Gray

Standard Features Jacuzzi[®] PowerPro[®] Jets Specialty Jacuzzi[®] PowerPro[®] RX Jets Infrared and Red Light technology Headrests Illuminated Infinity Edge Waterfall 5-Stage Filtration System CLEARRAY Active Oxygen[®] System CLEARRAY[®] On-demand button ProStream[™] Filtration Pump Floating Propolymer Foundation Energy Efficient with Multi-Layer Insulation ProFinish[®] Cabinetry Tool-Free Cabinetry ProLast[™] Cover in Black Quick drain System Interior Dual multicolor LED Lighting External corner lighting (White LED) Built-In Drink Holders ProTouch[™] Control SmartTub® System

Optional SmartTub[®] Wireless Sensor Kit

J-300[™] Collection

Iconic Jacuzzi® Hot Tub collection, constantly evolving to offer the best in hydrotherapy technology, excellent performance and unique comfort, now enhanced by the double lounge seating of the new J-332[™] Hot Tub for even more special shared relaxation. Infrared and red light versions also available.

ТМ



● J-400[™]/ J-LX[®]/ J-300[™]/ Design / Professional ● J-300[™] Exclusive

new



New J-332[™] Hot Tub

Made in Italy with ergonomic double lounge and 46 PowerPro® jets, it offers the ultimate in relaxation and shared comfort. Infrared and red light version also available.

Standard Features Jacuzzi[®] PowerPro[®] Jets Infrared and Red Light technology Waterfall with lights HydroSoothe[™] hydromassage headrest Soft and thin headrest Underwater LED multicolor light **Touch Screen Controls**

External corner lighting (White LED)

CLEARRAY Active Oxygen® System CLEARRAY® On-demand button **ProFinish®** Cabinetry ProLast[™] Cover in Black

Optional SmartTub[®] System SmartTub® Three-phase upgrade kit

J-<u>332</u>™ Made in Italy

Lounge x2 <u>21</u>4 x 214 x 93 H cm

220-240 VAC 50Hz 29A

376 kg

2.571 kg

1.685 L







Porcelain





Platinum



Silver Pearl



Midnight






Smoked Ebony

Brushed Gray





● J-300[™] Exclusive





Model

J-385[™]

Seats 6-7 Dimensions* 231 x 231 x 95 H cm

Dry Wt. **386 kg** 95 H CM

Total Filled Wt 2.618 kg

Avg Hot Tub Vol 1.741 L

220-240 VAC

50Hz 29A

Seats 5-6 Lounge

376 kg

J-375[™]

Made in Italy

Dimensions* 231 x 231 x 93 H cm Made in Italy

95 H cm other version

Total Filled W 2.571 kg 220-240 VAC 50Hz 29A

Avg Hot Tub Vol. 1.685 L

Jets + IR Lights



*All Hot Tub dimensions are shown in: L x W x H.





^{Model} J-365[™]

Seats 6-7 Dimensions* 231 x 214 x 95 H cm

Dry Wt. 365 kg 95 H CM

2.257 kg

220-240 VAC 50Hz 29A

Avg Hot Tub Vol. 1.495 L J-355™

Made in Italy

Seats 5-6 Lounge

369 kg

Dimensions* 231 x 214 x 93 H cm Made in Italy


95 H cm other version


Total F 1.85

Total Filled Wt. 1.855kg Electrical 220-240 VAC 50Hz 29A

Avg Hot Tub Vol. 1.363 L

lets + IR Lights







● J-300[™] Exclusive





Model

J-345[™]

Seats 6-7 Dimensions* 214 x 214 x 91 H cm

2.036 kg

Electrical 220-240 VAC 50Hz 29A

1.306 L

5-6 Lounge

Made in Italy

J-335[™]

Dimensions* 214 x 214 x 93 H cm Made in Italy

92 H cm other version

Total Filled Wt. 2.125 kg Avg Hot Tub Vol.


220-240 VAC

50Hz 29A

1.325 L

Jets + IR Lights

352 kg



Jets + IR Lights

347 kg



All Hot Tub dimensions are shown in: L x W x H.





^{Model} J-325[™]

4-5

Dimensions* 193 x 214 x 85 H cm Electrical 220-240 VAC 50Hz 22A

Seats 2-3 Lounge Dimensions* 193 x 168 x 81 H cm Electrical 220-240 VAC 50Hz 22A

Dry Wt. 281 kg Total Filled Wt. 1.983 kg

Avg Hot Tub Vo 1.268 L Dry Wt. 241 kg


1

J-315[™]

Made in Italy

Total Filled Wt. 1.300 kg Avg Hot Tub Vol. 795 L

Jets FX-S FX FX FX-LR 5 FX-L HYDRO-2 5 FX-L 4 SOOTHE"



lud vol.



U

-

D

New external corner lighting

New soft courtesy lighting creates a relaxing and welcoming atmosphere around the Hot Tub.

Hydrosoothe[™] Massage Pillow

A waterfall which acts as a soothing water feature and as a relaxing head and neck massage to help unwind after a long day.





Acrylic Options



) I . '. *

Porcelain*

Platinum



Silver Pearl

Standard Features Jacuzzi® PowerPro® Jets Waterfall with lights HydroSoothe™ hydromassage headrest Soft and thin headrest Underwater LED multicolor light Touch Screen Controls

External corner lighting (White LED)

CLEARRAY Active Oxygen® System CLEARRAY® On-demand button ProFinish® Cabinetry ProLast™ Cover in Black

Optional Infrared and Red Light technology

SmartTub® System SmartTub® Three-phase upgrade kit





Midnight



Modern Hardwood**

Smoked Ebony



Brushed Gray

*Only Made in Italy versions ** Except Made in Italy versions

J-200[™] Collection

Pleasing aesthetics, rejuvenating hydromassage and legendary comfort is what Jacuzzi[®] is famous for, and it sets the foundation for our most affordable Hot Tubs. Take a seat and enjoy the view from this warm water escape.

TM







Model

J-285[™]

Seats 6-7 Dimensions* 226 x 226 x 91 H cm

Electrical 230VAC 50Hz 20A/30A/40A

6 Lounge

J-275[™]

Dimensions* 226 x 226 x 91 H cm Electrical 230VAC 50Hz 20A/30A/40A

Dry Wt. 352 kg Total Filled Wt. 2.225 kg

Avg Hot Tub Vo 1.382 L Dry Wt. 351 kg

38

:

Total Filled Wt. 2.205 kg Avg Hot Tub Vol. 1.363 L

Jets

42

All Hot Tub dimensions are shown in: L x W x H





^{Model} J-245[™]

Seats 6-7 Dimensions* 213 x 213 x 91 H cm

Electrical 230VAC 50Hz 20A/30A/40A

Seats 6 Lounge Dimensions* 213 x 213 x 91 H cm Electrical 230VAC 50Hz 20A/30A/40A

Dry Wt. 325 kg Total Filled Wt. 1.971 kg

Avg Hot Tub Vo 1.211 L Dry Wt. 329 kg

't. kg

J-235[™]

Total Filled Wt 1.918 kg Avg Hot Tub Vol. 1.155 L

Jets 36









Model

J-225[™]

Seats 4-5 Dimensions* 203 x 203 x <u>84 H cm</u>

Electrical 230VAC 50Hz 20A/30A

Seats 2-3 Lounge

J-215[™]

Dimensions* 175 x 203 x 84 H cm Electrical 230VAC 50Hz 20A/30A

Dry Wt. 281 kg Total Filled Wt. 1.726 kg

Avg Hot Tub Vo 1.060 L Dry Wt. 235 kg

21

Total Filled Wt. 1.332 kg Avg Hot Tub Vol. 776 L

Jets

26

New illuminated waterfall

Wide stream with integrated multi-color LED light, included on the 4 largest Hot Tub models.

Backlit Headrest

Add visual flair at the touch of a button when you activate the multi-colored LED backlit headrests.





Acrylic Options



Cabinetry







Smoke

Standard Features Proprietary Jets with Stainless Steel Accent Illuminated waterfall

(on J-285[™], J-275[™], J-245[™], J-235[™]) Comfortable Backlit Headrests

3-Stage Filtration System CLEARRAY Active Oxygen® System Patented ProClassic™ 50 sq ft Filter with ProCatch™ Filter Bag Tool-Free Cabinetry Multi-Colored LED Lighting Exterior Lighting Built-In Drink Holders Formed polyethylene base

ProLast[™] Cover in Black LCD Control Panel

Optional Features SmartTub[®] System

J-200[™] Classic Collection

The gateway collection to the world of Jacuzzi® Hot Tubs, the J-200™ Classic is the ideal solution for the shared wellness with perfect durability and efficiency and a complete Hot Tub experience.

WWWWWWWWWWWWWWWWWWWWWWWWWW





Model



Made in Italy

Seats 6 Lounge Dimensions* 213 x 213 x 91 H cm

220 VAC 50Hz 28A

Dry Wt. 326 kg Total Filled Wt. 2.066 kg

Avg Hot Tub Vol. 1.363 L



35

'All Hot Tub dimensions are shown in: L x W x H.

Performance

A complete Hot Tub experience, with tested positioning of jets. Differentiated ergonomic seats with diversified configurations and jets to offer every user the ideal massage.

Design

The utmost durability and efficiency, with a sturdy acrylic shell and complete insulation. Features UV-resistant cabinet that stays beautiful longer.





Acrylic Options



Standard Features Jacuzzi® ClassicPro Jets Underwater LED multicolor light Waterfall CLEARRAY Active Oxygen® System Headrest LED control panel EcoShield insulation or Nordic insulation Modular Sealed Foam + Smart Seal ProLast™ Cover in Black

Cabinetry



Silverwood

Design Collection

The meeting point between the most advanced Jacuzzi[®] wellness technologies and the latest Made in Italy design trends. Elegant, minimalist and refined, the spas in the Design collection embellish the environment and provide hydrotherapy and cutting-edge performance.











6-7

VIRTUS Made in Italy

Lounge

93 H cm

410 kg

250 x 215 x

220-240 V F+N 50Hz - 32A 380-415 V 3F+N 50 Hz - 16 A

1.500 L

PROFILE Made in Italy

5-6 Lounge $235 \times 211 \times$ 93 H cm

220-240 VAC 50/60Hz

350 kg

NX2 13

FX 8

2.460 kg

MX 1

FX-LR

1.600 L



2.450 kg





Model SANTORINI Made in Italy

Seats Dimensions* 5 230 x 215 x Lounge 90 H cm Electrical 220-240 VAC 50/60Hz Model

DELOS Made in Italy

4 Lounge Dimensions* 215 x 190 x 80 H cm Electrical 220-240 VAC 50/60Hz

Dry Wt. 300 kg Total Filled Wt. 2.100 kg

Avg Hot Tub Vo 1.250 L Dry Wt. 250 kg

Total Filled V 1.390 kg Avg Hot Tub Vol. 860 L

Jets + 14 Blowers




ets + 10 Blowers









• J-400[™]/ J-LX[®]/ Design / Professional Exclusive





Model

DELFI Made in Italy

Seats 4 Lounge ッ/ Dimensions* 190 x 190 x 80 H cm Electrical 220-240 VAC 50/60Hz Seats 3 __Lounge

Made in Italy

UNIQUE

Dimensions* 190 x 150 x 80 H cm Electrical 220-240 VAC 50/60Hz

Dry Wt. 270 kg Total Filled Wt 1.440 kg

Avg Hot Tub Vo 700 L Dry Wt. 240 kg

Total Filled V 1.270 kg Avg Hot Tub Vol. 630 L

Jets + 10 Blowers



All Hot Tub dimensions are shown in: L x W x H

Jets + 10 Blowers







Model CITYTMSPA Made in Italy

Seats [2 2 Lounge 7 x2

Dimensions* 150 x 160 x 75 H cm

Electrical 220-240 VAC 50/60Hz Seats 5-6

ALIMIA

Made in Italy

Dimensions* Ø 212 x <u>90</u> H cm Electrical 220-240 VAC 50/60Hz

Dry Wt. 220 kg Total Filled Wt **790 kg**

Avg Hot Tub V 470 L Dry Wt. 290 kg

ד 1

Total Filled Wt 1.940 kg Avg Hot Tub Vol. 1.370 L

Jets FX 6 NX2 FX-S 72 4 2

Jets + 12 Blowers



Diowers







Design Made In Italy

Elegant, minimalist and sophisticated, these Hot Tubs are designed to suit any environment. These Hot Tubs give the greatest possible freedom of installation: outdoors or indoors, above or in-ground, in any environment or situation.

Original Jacuzzi® Hot Tubs with infinity effect

The Virtus and Profile models offer a spectacular infinity pool effect. On immersion, any excess water is collected in the integrated adjustment tanks via the outside grille and then returned to the tub, in order to maintain the ideal level at all times, just like a pool, with no need for top ups.





Acrylic Options





Porcelain

Platinum

ProFinish[®] Cabinetry





Graphite





White Oak

Grey Oak

Standard Features Jacuzzi® PowerPro® Jets Blower (Profile, Santorini, Delos, Delfi, Unique, Alimia) Waterfall (Santorini, Delos, Delfi) Underwater LED multicolor light Overflow rim (Virtus, Profile) Automatic water fill-up (Virtus, Profile) LCD operator control panel + User controls (Virtus, Profile)

LCD control panel

Headrests Quick drain System (Virtus, Profile) CLEARRAY Active Oxygen® System (Virtus) CLEARRAY® UV-C System Eco shield insulation (Virtus) ProVinyl Cover in ICE

Optional Winter Pro Kit Performance Kit (Sand filter)

*Check on price list by model















CON

0

-

Lodge+ Collection

The perfect collection for the hospitality world. Hotels, resorts, agritourisms, camping, glamping, and intensive-use settings are the ideal environments for Lodge+ Hot Tubs: a Hot Tub with versatile installation and simple, practical and intuitive use.











Model

LODGE+ L Made in Italy

Seats 5-6 Lounge Dimensions* 211 x 223 x <u>90 H cm</u> Electrical 220-240 VAC 50/60Hz

Seats 4-5

Made in Italy

Dimensions* 200 x 185 x 90 H cm Electrical 220-240 VAC 50/60Hz

Dry Wt. 348 kg Total Filled Wt 2.168 kg

Avg Hot Tub Vo 1.420 L Dry Wt. 260 kg

6

7

Total Filled V 1.360 kg

3

4

LODGE+ M

t. A 8

Avg Hot Tub Vol. 880 L

Jets + 14 Blowers

9 5 2 8

All Hot Tub dimensions are shown in: L x W x H



LODGE+ S

Made in Italy

Seats 2-3 Lounge Dimensions* 185 x 165 x 90 H cm

220-240 VAC 50/60Hz

Dry Wt. 245 kg Total Filled Wt. 1.195 kg

Avg Hot Tub Vol. 750 L

Jets + 10 Blowers



77







New user control panel

Durability and ease of interaction further improved with the new control panel, which is also perfect for intensive use.

New LCD control panel

Improved long-term visibility and performance to ensure easy and carefree management, even in professional settings.









Platinum

Jacuzzi® Classic Jets Blowers Underwater LED multicolor light LCD operator control panel + User controls

CLEARRAY® UV-C System Eco shield insulation Electric heater (3 kW) and circulation pump Heat exchanger Quick Drain[®] System

Performance Kit (Sand filter)





Roasted Chestnut

Professional Collection

Born from Jacuzzi[®]'s experience in hospitality and professional environments, the Hot Tub Professional collection is the meeting point between the most advanced Jacuzzi[®] wellness technologies and the latest Made in Italy design trends. Easy to install, maintain and clean, with full drainage system, perfect for both indoor and outdoor use.

Million

0







• J-400[™]/ J-LX[®]/ Design / Professional Exclusive





Model

VIRTUS PRO Made in Italy

Seats 6-7 Lounge Dimensions* 250 x 215 x 93 H cm

Electrical 220-240 V F+N 50Hz - 32A 380-415 V 3F+N 50 Hz - 16 A /lodel

ENJOY PRO Made in Italy

·

6

Lounge

Dimensions* 250 x 250 x 98 H cm Electrical 220/240V F+N 380/415V 3F+N

Dry Wt. 360 kg Total Filled Wt. 2.400 kg

Avg Hot Tub V 1.500 L Dry Wt. 250 kg

> FX 19

Total Filled \ 2.350 kg

FX-LR

NX2

MX 2 FX-L

Avg Hot Tub Vol. 1.700 L



*All Hot Tub dimensions are shown in: L x W x H.





VIRGINIA PRO

Made in Italy

Seats 6-7 Lounge Dimensions* 257 x 219 x 98 H cm Electrical 220/240V F+N 380/415V 3F+N Seats 7-8

Made in Italy

Dimensions* 257 x 219 x 98 H cm

SIENNA PRO

Electrical 220/240V F+N 380/415V 3F+N

Dry Wt. 250 kg Total Filled Wt. 2.350 kg

Avg Hot Tub Vo 1.700 L Dry Wt. 200 kg

^{vt.} kg Total Filled Wi 1.960 kg Avg Hot Tub Vol. 1.430 L

Jets + 16 Blowers



Jets + 16 Blowers





J-400[™]/ J-LX[®]/ J-300[™]/ Design / Professional
 J-400[™]/ J-LX[®]/ Design / Professional Exclusive



ALIMIA PRO Made in Italy

6-7

Ø 237 x 98 H cm

220/240V F+N 380/415V 3F+N

180 kg

1.840 kg

1.350 L



Overflow rim & automatic water fill

It collects surface water, which overflows through the grid to a compensation tank. The water is then moved through a filtration system, cleaned and pumped back into the base of the Hot Tub to be re-used. Thanks to the slant of the grid the water remains at Hot Tub deck level even if there is a rocking motion, so they can be installed on yachts and ships.

In-ground installation

Different to a domestic Hot Tub, installation is inground and involves installing a separate Spa Pack and compensation tank to allow water to continuously move through a quartz sand filter where it is cleaned before flowing back into the tub for re-use.





Acrylic Options





Platinum

Standard Features Jacuzzi[®] PowerPro[®] Jets Blower (Enjoy Pro, Virginia Pro, Sienna Pro, Alimia Pro) Underwater LED multicolor light Overflow rim Automatic water fill-up Quick drain System ProVinyl insulating cover

Optional Compensation tank Spa Pack Single-phase with heater 3,0 kW or with heat exchanger Spa Pack three-phase with or without heater 12,0 kW or with heat exchanger Active Oxygen System





Jacuzzi[®] Swim Spa Collection

Whether you are a professional athlete, a weekend sportsperson, or want to improve your quality of life through hydrotherapy and water training, Jacuzzi[®] Swim Spas will help you train better, recover faster, improve your performance, and relax by harnessing the natural ability of water to regenerate body, mind, and spirit.

SWIM



Jacuzzi[®] Swim Spas create the perfect conditions for the ideal swim experience.

Powerfully Controlled Current

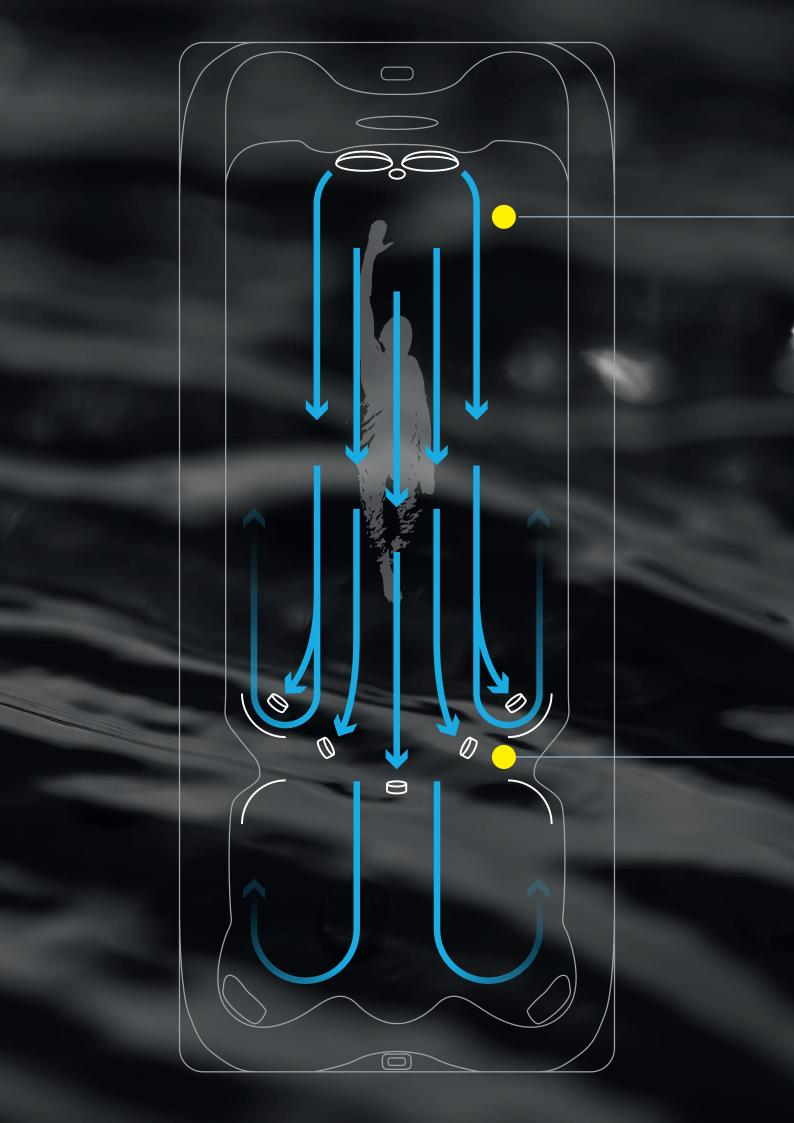
Creates a high volume stream of water so you can easily swim in place without drifting out of your lane.

Low Turbulence

Ensures every stroke is perfect because it's met with a smooth current.

Predictable Swim, Every Time

Jacuzzi[®] Swim Spas offer the same conditions and tracks your swim, so you can solely focus on your technique.



Synchronized Swim Jets

Control the water's spinning motion while accelerating the speed of the current without using air, creating a smooth, low turbulent current. The SteadySwim[®] Buoyancy Jet* adds just the right amount of lift under your body, keeping you perfectly elevated during your swim.

Powerful Pumps

Push a high-volume of water through oversized plumbing to deliver the maximum amount of water evenly to both swim jets, for a wide and powerful swim lane.

Intuitive Speed Settings

Can be adjusted to your pace, from a warm-up to an intense swim. It's completely customized control at your fingertips.

Aquatic WaveBreaker[™] Design

Includes two unique contours that work with the suctions at the back of the Swim Spa to reduce reflective waves, so you can easily stay in your swim lane.

The Perfect Swim

High-performance Jacuzzi[®] Swim Spas are the result of decades of expertise in moving water, leveraging innovative technology and exercise physiology to deliver an amazing and precise swim every single time.

Your Swim, Your Way

As the originators of jetted-tub hydrotherapy, Jacuzzi® has mastered the art of jet technology. We put control and customization at your fingertips, so you can be fully immersed in your swim.



Jacuzzi[®] PowerPro[™] PX Swim Jet

Channels a high volume of water into a concentrated flow Wide, air-free stream creates the optimal swim lane Vertical blades evenly distribute water for a predictable swim



Jacuzzi[®] PowerActive[™] AX Swim Jet

Adjust the flow and direction to personalize your swim Contoured oval jets flatten the current to improve swim quality Generates a shoulder-width swim lane



Jacuzzi[®] PowerPlay[™] CX Swim Jet

Classic round jet for fun and fitness Creates a simple swim lane for easy-going exercise Perfect environment for playful moments



SteadySwim[®] Buoyancy Jet*

Turn on buoyancy-assist to help your body stay afloat Elevates your body into the proper swimming position

Proven Durability, Strength, and Performance

It's reassuring to know that your high-performance Jacuzzi[®] Swim Spa is made from durable materials and will run reliably for years to come, with very little maintenance. Just get in, swim, and relax.

$\left(\begin{array}{c} \mathsf{A} \end{array} \right)$

Precisely Designed Covers

Optional hard or Rollaway[®] covers provide a custom fit and enhance energy efficiency.

В

Aquatic WaveBreaker[™] Design

Prevents reflective waves for consistently smoother water

С

C

Galvanized Steel Frame

Designed to increase durability and structural support



Superior Foam Insulation Retains heat, absorbs noise, and supports plumbing.

Programmable Filtration

Optimize water filtration to suit your specific needs or operate during periods of lower energy consumption rates.



Durable ProPolymer[™] Base

Eases installation, is impervious to the elements, and resists moisture.





PowerTone[™] Fitness Kit

Turn any Swim Spa into an aquatic gym with the patented PowerTone[™] Fitness Kit, which includes dumbbells, a swing trainer, and resistance fins.



Rollaway® Cover

Our next generation of Swim Spa covers are energy efficient, and also roll back effortlessly by just one person.



Our Swim Spas include a tether cord that can be attached to your waist when swimming to help maintain your position. Resistance can also be increased for a more intense workout.



Versastep™


Get into and out of your Jacuzzi[®] Swim Spa with ease using the long-lasting and weather-resistant Versastep[™].





Jacuzzi[®] PowerPro[™] Swim Spa Collection

Swim like a pro with one of the most predictable and powerful swim currents in the world, right at your fingertips.



● PowerPro[™] / PowerActive[™] / PowerPlay[™]



J-19 DT

Swim pump 1: 3 hp Swim pump 2 and 3: 4 hp Hot Tub pump 1 and 2: 3 hp

Lounge

287 cm

1.208 kg

561 x 234 x $134\,\text{H}\,\text{cm}$

8.274 kg

7.066 L

8,6/2,6A





3 hp

134 H cm

10.400 kg

564 x 236 x

230 VAC 50 Hz 1x32A, 3x16A

9.050 L

230 VAC 50 Hz

Swim pump 1

12,8 A

Swim pump 2 and 3

Hot Tub pump 1 and 2

1.370 kg

376 cm







J-16

3 hp

472 x 236 x

134 H cm

284 cm

8.800 kg

230 VAC 50 Hz 1x32A, 3x16A

7.650 L

1.160 kg





3+2



Swim pump 1: **3 hp** Swim pump 2 and 3: 4 hp

437 x 234 x 134 H cm

7.132 kg

966 kg

327 cm



Alimentazione elettrica 230 VAC 50 Hz Swim pump 1: 8,6/2,6A Swim pump 2, 3: 12,8 A

6.166 L

мх 3



The Best Performance

Whether you're a novice swimmer or a seasoned triathlete, Jacuzzi[®] PowerPro[™] PX Jets deliver a completely customized swim current. The buoyancy jet provides essential support, ensuring balance in the water whenever you need it.

Your Preferred Swim

Set your swim speed or choose from preprogrammed workouts using the convenient Swim Selector Control. When it's time to unwind, you'll find the hydrotherapy control within reach of each of the therapy seats and Infrared and Red Light technology.







Porcelain

Platinum



Silver Pearl

Jacuzzi[®] PowerPro[®] PX Swim Jets SteadySwim[®] Buoyancy Jet Swim Selector Current Control

Jacuzzi[®] Exclusive IR + Red Light Technology

Jacuzzi[®] PowerPro[®] Massage Jets Jacuzzi[®] PowerPro[®] RX Jets Pro360[™] Standing Therapy Wall (J-14)

Cool Down Seats at entry

Illuminated Waterfall Adjustable Headrests Soft Stride Mat 4-Stage Filtration CLEARRAY Active Oxygen[®] System Galvanized Steel Frame ProFinish[®] Cabinetry Underwater LED multicolor light Exterior Corner Lighting Status Indicator Light Illuminated Touch Screen Control Bypass plumbing ready

Tether Cord Stainless Steel Swim Bar 60 cm Stainless Steel Excercise Bar 120 cm (J-19 e J-16) 2nd Auxiliary 3 kw Heater SmartTub[®] System

PowerTone[™] Fitness Kit



Smoked Ebony



107

Jacuzzi[®] PowerActive™ Swim Spa Collection

Balance is what you're looking for, and our Swim Spas give you the right mix of an amazing swim experience, plus an exceptional hydromassage.



ТМ

● PowerPro[™] / PowerActive[™] / PowerPlay[™]



J-19 DT

Swim pump 1: 3 hp Swim pump 2: 4 hp Hot Tub pump 1 and 2: 3 hp

Lounge

287 cm

1.208 kg

FX-S 10

561 x 234 x 134 H cm

8.274 kg

FX 15

FX-LR 3

мх 3

RX 8

230 VAC 50 Hz Swim pump 1 Hot Tub pump 1 and 2 8,6/2,6A Swim pump 2 12,8 A

7.066 L

IR 2



<u>J-19</u>

Swim pump 1: 3 hp Swim pump 2: 4 hp

376 cm

10.400 kg

134 H cm

564 x 236 x

230 VAC 50 Hz 1x32A, 3x16A


9.050 L

1.370 kg



NX2 10

FX-R 12



J-16

Swim pump 1: 3 hp Swim pump 2: 4 hp

472 x 236 x

134 H cm

284 cm

1.160 kg

FX

8.800 kg

NX 4

FX-R

7.650 L

230 VAC 50 Hz

1x32A, 3x16A

3+2

327 cm

966 kg

437 x 234 x 134 H cm

7.132 kg

۱

3

6.166 L

12,8 A

Alimentazione elettrica 230 VAC 50 Hz

Swim pump 1: 8,6/2,6A Swim pump 2:





J-14

Swim pump 1: 3 hp Swim pump 2: 4 hp



Smooth and Wide Current

Jacuzzi[®] PowerActive[™] AX Swim Jets deliver a smooth current that's wider than your shoulders to provide ample space for swimming and exercise.

Convenient Control

Use the touch-screen control to customize your experience, from hydrotherapy and lighting to turning on the swim jets.







Porcelain

Platinum



Silver Pearl

Standard Features Jacuzzi[®] PowerPro[®] AX Swim Jets SteadySwim® Buoyancy Jet Jacuzzi[®] Exclusive IR + Red Light Technology

Jacuzzi[®] PowerPro[®] Massage Jets Jacuzzi[®] PowerPro[®] RX Jets Pro360[™] Standing Therapy Wall (J-14)

Cool Down Seats at entry

Illuminated Waterfall Adjustable Headrests Soft Stride Mat 4-Stage Filtration CLEARRAY Active Oxygen® System Galvanized Steel Frame ProFinish[®] Cabinetry Underwater LED multicolor light Exterior Corner Lighting Status Indicator Light Illuminated Touch Screen Control Bypass plumbing ready Tether Cord

Stainless Steel Swim Bar 60 cm

Stainless Steel Excercise Bar 120 cm (J-19 e J-16) 2nd Auxiliary 3 kw Heater SmartTub[®] System

PowerTone[™] Fitness Kit



Smoked Ebony



Jacuzzi[®] PowerPlay™ Swim Spa Collection

Step away from screen time and into the Swim Spa where fun, play, and relaxation all come together.









J-13[™]

Pump 1, 2, 3 **3 hp**

Seats 9	Dimensions* 381 x 236 x 127 H cm	Electrical 230 VAC 50 Hz 1x32A, 3x16A
Swim Area	Total Filled Wt.	Water Capacity
244 cm	6.050 kg	5.100 L

980 kg

NX 4

FX-LR 5

Versatile Swim and Fitness Experience

Jacuzzi[®] PowerPlay[™] CX Swim Jets generate a current that's just right for a casual swim or a satisfying exercise session.

Generous Hydrotherapy Seating

Choose either a comfortable bench or a relaxing hydromassage seat from one of the PowerPlay[™] Swim Spa's nine seating options.







Porcelain

Platinum



Silver Pearl

Jacuzzi[®] PowerPlay[®] CX Swim Jets Jacuzzi[®] PowerPro[®] Massage Jets Jacuzzi[®] PowerPro[®] RX Jets Cool Down Seats at entry Illuminated Waterfall Headrests Soft Stride Mat 2-Stage Filtration CLEARRAY Active Oxygen® System Galvanized Steel Frame ProFinish[®] Cabinetry Underwater LED multicolor light Exterior Corner Lighting Status Indicator Light Streamlined Push-Button Controls Bypass plumbing ready Tether Cord Stainless Steel Swim Bar 60 cm SmartTub[®] System

PowerTone[™] Fitness Kit



Smoked Ebony





This is what you've been waiting for

We've worked hard to make choosing your new Hot Tub easy, by offering a line of Hot Tubs for every backyard style and budget. No matter what collection you decide on, our focus on quality and design will ensure you enjoy your Hot Tub for years to come.

			new	new
	J-400™ Collection	J-LX® Collection	J-300™ Collection	J-200™ Collection
Models	5	2	8	6
Jacuzzi [®] PowerPro Massage Jets				
IR + Red Light Technology				
Seat Air Control				
Double Lounge			J-332™	
Headrests				
Illuminated Waterfall				
ProTouch™ Control				
LCD Control Panel				
Touch Control				
LED Control Panel				
Drink Holders				
Interior Lighting				
CLEARRAY Active Oxygen [®] System				
CLEARRAY [®] On-demand button				
5-Stage ProClarity™ Filtration System				
ProStream [™] Filtration Pump				
Sand Filter				
ProClear™ Filter				
Quick drain System				
Overflow Rim + Compensation Tank				
Automatic water fill-up				
Heat Exchanger				
Exterior Lighting				
ProPolymer [™] Foundation				
SmartSeal [™] / Perimetral Insulation				
Tool-Free Cabinetry				
ProLast [™] Cover				
ProVinyl Cover				
SmartTub [®] System				
SmartTub [®] Wireless Sensor Kit				
BLUEWAVE™ Stereo System				

Standard



Optional

	J-200™ Classic Collection	Design Collection	Lodge+ Collection	Professional Collection
Models	2	8	3	5
Jacuzzi [®] PowerPro Massage Jets				
IR + Red Light Technology				
Seat Air Control				
Double Lounge		Santorini City™Spa		
Headrests				
Illuminated Waterfall				
ProTouch [™] Control				
LCD Control Panel				
Touch Control				
LED Control Panel				
Drink Holders				
Interior Lighting				
CLEARRAY Active Oxygen® System		Virtus		
CLEARRAY [®] On-demand button				
5-Stage ProClarity™ Filtration System				
ProStream [™] Filtration Pump				
Sand Filter				
ProClear™ Filter				
Quick drain System				
Overflow Rim + Compensation Tank				
Automatic water fill-up				
Heat Exchanger				
Exterior Lighting				
ProPolymer™ Foundation				
SmartSeal™ / Perimetral Insulation				
Tool-Free Cabinetry		Virtus		
ProLast [™] Cover				
ProVinyl Cover				
SmartTub [®] System				
SmartTub [®] Wireless Sensor Kit				
BLUEWAVE™ Stereo System				

This is what you've been waiting for

We've worked hard to make choosing your new Jacuzzi[®] Swim Spa easy, by offering a collection for every backyard and budget. No matter which one you choose, our focus on quality and design will ensure you enjoy your Swim Spa for years to come.

	new		new
	Jacuzzi® PowerPro™ Collection	Jacuzzi® PowerPro™ Collection	Jacuzzi® PowerPro™ Collection
Models	J-19DT	J-19/J-16	J-14
Jacuzzi [®] PowerPro [®] Swim Jets	PX	PX	PX
Jacuzzi [®] PowerPro [®] RX Hydromassage Jets			
IR + Red Light technology			
SteadySwim [®] Buoyancy Jet			
Swim Selector Current Control			
Pro360™ Standing Therapy Wall			
Cool Down Seats at Entry			
Illuminated Waterfall			
Adjustable Headrests			
Touch Screen Controls			
Soft Stride Mat			
CLEARRAY Active Oxygen® System			
Filtration System	4 stages	4 stages	4 stages
Galvanized Steel Frame			
ProFinish [®] Insulated Cabinetry			
Interior and Exterior Lighting			
Illuminated Grab Bars			
Stainless Steel Swim Bar 60 cm			
Stainless Steel Excercise Bar 120 cm			
Fully Insulated			
Heat Pump Ready			
Additional Heater			
SmartTub [®] System			

	new		new	
	Jacuzzi® PowerActive™ Collection	Jacuzzi® PowerActive™ Collection	Jacuzzi® PowerActive™ Collection	Jacuzzi® PowerPlay™ Collection
Models	J-19DT	J-19/J-16	J-14	J-13
Jacuzzi [®] PowerPro [®] Swim Jets	AX	AX	AX	CX
Jacuzzi [®] PowerPro [®] RX Hydromassage Jets				
IR + Red Light technology				
SteadySwim® Buoyancy Jet				
Swim Selector Current Control				
Pro360™ Standing Therapy Wall				
Cool Down Seats at Entry				
Illuminated Waterfall				
Adjustable Headrests				
Touch Screen Controls				
Soft Stride Mat				
CLEARRAY Active Oxygen [®] System				
Filtration System	4 stages	4 stages	4 stages	2 stages
Galvanized Steel Frame				
ProFinish [®] Insulated Cabinetry				
Interior and Exterior Lighting				
Illuminated Grab Bars				
Stainless Steel Swim Bar 60 cm				
Stainless Steel Excercise Bar 120 cm				
Heat Pump Ready				
Additional Heater				
 SmartTub [®] System				







JACUZZI EUROPE S.p.A.

Direzione e Coordinamento Jacuzzi Brands, LLC. (USA)

S.S. Pontebbana km 97,200 33098 Valvasone Arzene (PN) Italia

Via dell'Unione, 1 20123 Milano (Italia)

Tel. +39 0434 859111 Fax +39 0434 85278

info@jacuzzi.eu www.jacuzzi.com 0105769 - 2025 HOTTUB - SWIM SPA CATALOGUE